



Statistical Analysis Center

Juvenile Victims of Violent Crime in Alabama 2009



Alabama Criminal Justice Information Center Statistical Analysis Center 201 South Union Street, Suite 300 Montgomery, Alabama 36130 334.517.2400



For more information, please contact

Carol Roberts, Public Information Specialist

<u>Carol.Roberts@alacop.gov</u>

334.517.2400

Becki Goggins, Crime Statistics and Information Division Manager

<u>Becki.Goggins@alacop.gov</u>

334.517.2400

Or, visit our website at www.acjic.alabama.gov

Juvenile Victims of Violent Crime in Alabama 2009

This report was produced by the Statistical Analysis Center of the Alabama Criminal Justice Information Center. Data presented in this report were provided by the Crime Statistics and Information (CSI) Division of ACJIC for the calendar year of 2009. For purposes of this report a juvenile is defined as a person 17 years of age or younger.



Alabama Criminal Justice Information Center Maury Mitchell, Director

Crime Statistics and Information/Statistical Analysis Center Becki Goggins, Manager

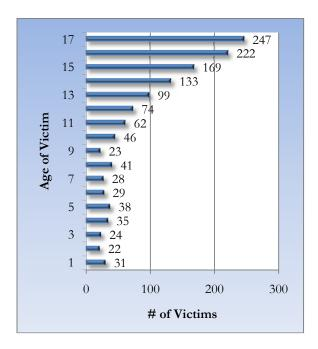
Carol Roberts, Public Information Specialist

Juvenile Victims of Violent Crime

- Of the **20,167** violent offenses* reported in 2009, **11%** of the victims were juveniles. There were **2,284** juvenile victims: **11** juvenile homicide victims; **640** juvenile rape victims; **310** juvenile robbery victims; and **1,323** juvenile victims of aggravated assault.
- There were **8,540** juvenile victims of simple assault, representing **10%** of all victims of simple assaults reported in 2009.
- 47% of the victims were males, and 53% were females. 53% of the victims were black, and 47% were white.
- A firearm was the weapon used in 19% of the offenses; hands, fists, or feet were used as a weapon in 57%; a knife was the weapon used in 6%; and other dangerous weapons were used in 18%.
- 35% of the victims suffered injuries: 14% were injured with a firearm; 8% were injured with a knife; 55% were injured with fists, feet or hands; and 23% were injured with other dangerous weapons.
- 72% of the victims were acquainted with or related to the offender; 7% of the offenders were strangers; and in 21% of the offenses the offender was unknown. In 26% of the offenses, the offender was also a juvenile.
- 57% of the offenses occurred at a residence; 14% occurred in a street or alley; 9% occurred at a school; 5% occurred in a parking lot; and 15% occurred in other locations.

Juvenile Victims of Aggravated Assault

Victim's Age	Number
1	31
2	22
3	24
4	35
5	38
6	29
7	28
8	41
9	23
10	46
11	62
12	74
13	99
14	133
15	169
16	222
17	247



The Victim was:	Percent
Acquaintance	42%
Friend	5%
Relative	27%
Boyfriend/Girlfriend	3%
Stranger	7%
Unknown	16%



^{*}Excluding simple assaults

Juvenile Victims of Assault

Aggravated

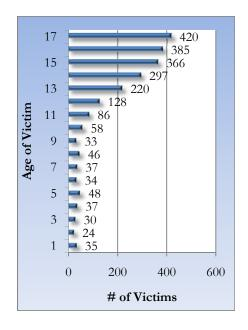
- There were **1,323** juvenile assault victims in 2009, representing **11%** of all victims of the **12,369** aggravated assaults reported in Alabama for that year. **59%** of the victims were males, and **41%** were females. **52%** of the victims were black, and **48%** were white.
- A firearm was the weapon used in 17% of the assaults; hands, fists, or feet were used as a weapon in 50%; a knife was the weapon used in 10%; and other dangerous weapons were used in 23%.
- 44% of the victims were injured: 12% with a firearm; 10% with a knife; 50% with fists, feet or hands; and 28% with other dangerous weapons
- 77% of the victims were acquainted with or related to the offender; 7% of the offenders were strangers; and in 16% of the assaults the offender was unknown. In 29% of the assaults the offender was also a juvenile.
- 57% of the assaults occurred at a residence; 14% occurred in a street or alley; 12% occurred at a school; and 17% occurred in other locations.

Simple

- There were **8,540** juvenile victims of simple assault in 2009, or **10%** of all victims of simple assaults for that year. **53%** of the victims were females and **47%** were males; **56%** were black and **44%** were white.
- 79% of the victims were acquainted with or related to the offender; 4% were strangers; and in 17% of the offenses the offender was unknown.
 - By definition, a simple assault is an assault which did not involve the use of a firearm, knife, cutting instrument or other dangerous weapon and in which the victim did not sustain serious or aggravated injuries.

Juvenile Victims of Violent Crime

Victim's Age	Number
1	35
2	24
3	30
4	37
5	48
6	34
7	37
8	46
9	33
10	58
11	86
12	128
13	220
14	297
15	366
16	385
17	420



The Victim was:	Percent
Acquaintance	39%
Friend	6%
Relative	21%
Boyfriend/Girlfriend	6%
Stranger	7%
Unknown	21%

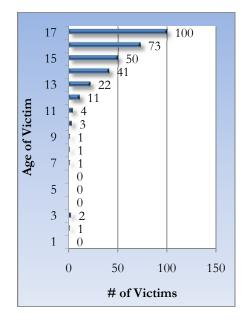


Juvenile Victims of Homicide

- There were 11 juvenile homicide victims in 2009, representing 4% of the victims of the 318 homicides reported in Alabama for that year. One juvenile was killed by another juvenile.
- 64% of the victims were males, and 36% were females. 55% of the victims were black, and 45% were white.
- A firearm was the weapon used in 36% of the homicides; hands, fists, or feet were used as a weapon in 46%; a knife was the weapon used in 9%; and other dangerous weapons were used in 9%.
- In 64% of the homicides the victim was related to or acquainted with the offender; in 0% the victim and offender were strangers; and in 36% the offender was unknown.
- 78% of the homicides occurred at a residence; 11% occurred in a street or alley; and 11% occurred in other locations.
- In **9**% of the homicides the offender was also a juvenile.

Juvenile Victims of Robbery

Victim's Age	Number
1	0
2	1
3	2
4 5	0
	0
6	0
7	1
8	1
9	1
10	3
11	4
12	11
13	22
14	41
15	50
16	73
17	100



The Victim was:	Percent
Acquaintance	37%
Friend	2%
Stranger	18%
Unknown	43%

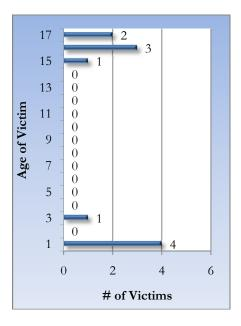


Juvenile Victims of Robbery

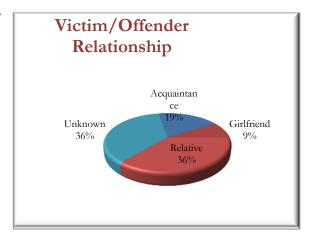
- There were **6,052** robberies reported in 2009, and **310** juveniles were robbery victims, representing **5%** of all robbery victims in Alabama for that year. **70%** of the victims were black and **30%** were white; **87%** were males, and **13%** were females.
- A firearm was the weapon used in 58% of the robberies; hands, fists, or feet were used as a weapon in 33%; a knife was the weapon used in 3%; and other dangerous weapons were used in 6%.
- 22% of the victims suffered injuries: 38% were injured with a firearm; 3% were injured with a knife; 50% were injured with fists, feet or hands; and 9% were injured with other dangerous weapons.
- 39% of the victims were acquainted with or related to the offender; 18% of the offenders were strangers; and in 43% of the offenses the offender was unknown.
- 24% of the offenses occurred at a residence; 37% occurred in a street or alley; 8% occurred at a school; 11% occurred in a parking lot; 9% occurred at a store; and 11% occurred in other locations.
- In 27% of the robberies, the offender was also a juvenile.

Juvenile Victims of Homicide

Victim's Age	Number
1	4
2	0
3	1
4	0
5	0
6	0
7	0
8	0
9	0
10	0
11	0
12	0
13	0
14	0
15	1
16	3
17	3 2



The Victim was:	Percent	
Acquaintance	19%	
Girlfriend	9%	
Relative	36%	
Stranger	0%	
Unknown	36%	

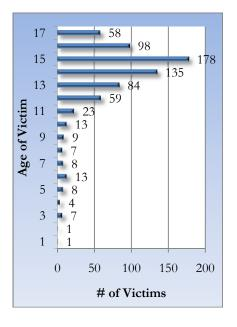


Juvenile Victims of Rape

- There were **640** juvenile female rape victims in 2009, representing **45%** of the **1,428** rapes reported in Alabama for that year. **51** juvenile victims were 10 years of age or younger. **50%** of the victims were black females and **50%** were white females.
- A firearm was the weapon used in 3% of the rapes; hands, fists, or feet were used as a weapon in 84%; a knife was the weapon used in 1%; and unknown weapons were used in 12%.
- 19% of the victims suffered injuries: 2% were injured with a firearm; 1% were injured with a knife; 90% were injured with fists, feet or hands; and 7% were injured with other dangerous weapons.
- 75% of the victims were acquainted with or related to the offender; 4% of the offenders were strangers; and in 21% of the rapes the offender was unknown.
- 77% of the offenses occurred at a residence; 3% occurred in a street or alley; 3% occurred at a school; and 17% occurred in other locations.
- In 20% of the rapes the offender was also a juvenile.

Juvenile Victims of Rape

Victim's Age	Number
1	0
2	1
3	3
4	2
5	10
6	5
7	8
8	4
9	9
10	9
11	20
12	43
13	99
14	123
15	146
16	87
17	71



The Victim was:	Percent
Acquaintance	30%
Friend	13%
Relative	17%
Girlfriend	15%
Stranger	4%
Unknown	21%

