Alabama Criminal Justice Information Center 201 South Union Street, Suite 300 Montgomery, Al 36130



Crime Statistics and Information Division Statistical Analysis Center

Statistical Analysis Center

2013 Domestic Violence in Alabama



Alabama Criminal Justice Information Center Statistical Analysis Center 201 South Union Street, Suite 300 Montgomery, Alabama 36130 334.517.2400



For more information, please contact

Carol Roberts, Public Information Specialist Carol.Roberts@alacop.gov 334.517.2400

Tracy Townsend, Crime Statistics and Information Division Manager <u>Tracy.Townsend@alacop.gov</u> 334.517.2400

Or, visit our website at www.acjic.alabama.gov

Domestic Violence

This report was produced by the Statistical Analysis Center of the Alabama Criminal Justice Information Center. Data presented in this report were provided by the Crime Statistics and Information Division of ACJIC for the calendar year of 2013. For purposes of this report, domestic violence is indicated when the relationship of the victim and offender is husband, wife, common-law spouse, ex-husband, ex-wife, girlfriend, boy-friend, ex-girlfriend, or ex-boyfriend. Statistics contained within this report include adult and juvenile victims.



Alabama Criminal Justice Information Center Maury Mitchell, Director

Crime Statistics and Information/Statistical Analysis Center Tracy Townsend, Manager

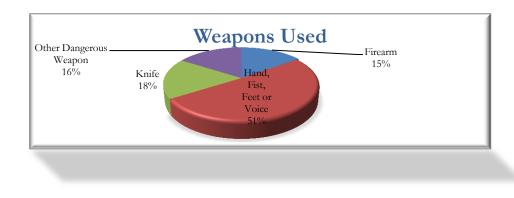
Carol Roberts, Public Information Specialist

The Alabama Law Enforcement Agency (ALEA) was created by Act 2013-67 and represents the consolidation and realignment of 12 state law enforcement agencies/functions into one entity. ALEA is currently in a transition period, and upon full implementation on January 1, 2015, will be responsible for the functions and missions of the Alabama Department of Homeland Security, Department of Public Safety, Alabama Bureau of Investigation, Fusion Center, Criminal Justice Information Center, Marine Police, Alcoholic Beverage Control Board Enforcement, Department of Revenue Enforcement, Forestry Commission Investigations, Agricultural and Industry Investigations, Public Service Commission Enforcement, and Office of Prosecution Service Computer Forensics Lab.

Domestic Violence – 2013

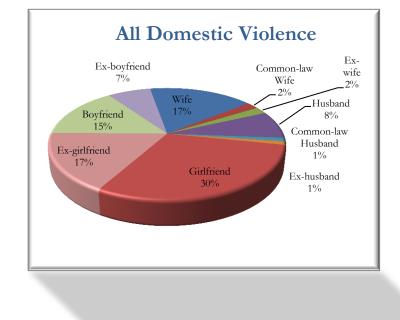
- Of the **20,222** violent offenses* reported in 2013, **16%** were domestic violence incidents. Domestic violence was indicated in **3,186** offenses reported: in **24** homicides; **218** rapes; **72** robberies; and in **2,872** aggravated assaults. **1,991** incidents of domestic violence were cleared for a **63%** clearance rate. **48%** of the clearances were exceptional, i.e. lack of prosecution.
- There were **32,587** domestic simple assaults, which represent **39%** of all simple assaults reported in 2013. **18,677** domestic simple assaults were cleared for a **57%** clearance rate. **59%** of the clearances were exceptional.
- **79%** of the victims were females, and **21%** were males. **52%** of the victims were black, and **48%** were white. In **79%** the offender was male.
- A firearm was the weapon used in **15%** of the offenses; hands, fists or feet were used as a weapon in **51%**; a knife was the weapon used in **18%**; and other dangerous weapons were used in **16%**.
- 83% of the offenses occurred at a residence; 6% occurred in a highway, street or alley; 3% occurred in a parking lot; 2% occurred in a hotel or motel; and 6% occurred in all other locations.
- In 21% of domestic violence offenses the victim was the wife/ex-wife of the offender; in 47% the victim was the girlfriend/ex-girlfriend of the offender.

*Excluding simple assaults



Domestic Violence

The Victim was:		Percent
Wife		17%
Comr	non-law wife	2%
Ex-wi	fe	2%
Husba	and	8%
Comr	non-law husband	1%
Ex-hu	isband	1%
Girlfr	iend	30%
Ex-gi	lfriend	17%
Boyfr	iend	15%
Ex-bo	oyfriend	7%

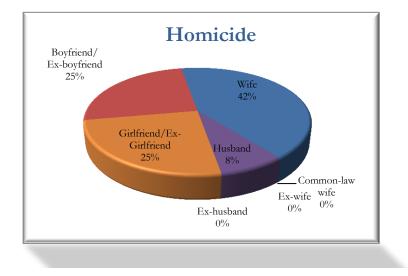


Domestic Violence - Homicide

- There were 24 domestic homicides reported in 2013, representing 7% of the 342 homicides reported in Alabama for that year. 19 domestic homicides were cleared for an 79% clearance rate.
- 21% of the victims were males, and 79% were females. 38% of the victims were black and 62% were white.
- A firearm was the weapon used in 50% of the homicides; a knife was the weapon used 25%; hands, fists or feet were used as a weapon in 8%; and other dangerous weapons were used in 17%.
- In 42% of the homicides the victim was the wife or ex-wife of the offender; in 8% the victim was the husband or ex-husband; in 25% the victim was the girlfriend or ex-girlfriend; and in 25% of the homicides the victim was the boyfriend or ex-boyfriend of the offender.
- 83% of the homicides occurred at a residence; 13% occurred in a highway, street or alley; and 4% occurred in other locations.
- In 54% of the homicides the offender was white; and in 75% the offender was a male. 38% of the homicides had black victims and black offenders; 54% had white victims and white offenders; 0% had white victims and black offenders; 0% had black victims and white offenders; and in 8% the race of the offender was unknown.

Domestic Violence - Homicide

The Victim was:	Percent
Wife	42%
Common-law wife	0%
Ex-wife	0%
Husband	8%
Common-law husband	0%
Ex-husband	0%
Girlfriend/Ex-girlfriend	25%
Boyfriend/Ex-boyfriend	25%



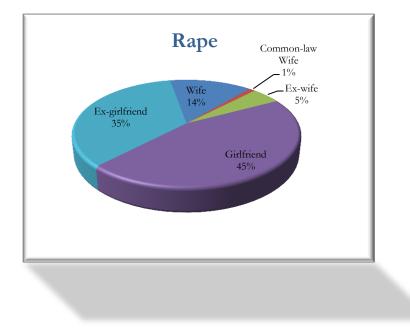
Domestic Violence – Rape*

- There were **218** domestic violence rapes in 2013, representing **11%** of the **1,978** rapes reported in Alabama for that year. **122** domestic rapes were cleared for a **56%** clearance rate. **66%** of the clearances were exceptional.
- 98% of the victims were females and 2% were males. 68% of the victims were white and 32% were black.
- A firearm was the weapon used in 3% of the rapes; hands, fists, or feet were used as a weapon in 84%; a knife was the weapon used in 4%; and other dangerous weapons were used in 9%.
- 42% of the victims suffered additional injuries.
- 80% of the victims were the girlfriend or ex-girlfriend of the offender, and 19% of the victims were the wife or ex-wife of the offender.
- 83% of the offenses occurred at a residence; 3% occurred in a street or alley; 5% occurred in a hotel or motel, and 9% occurred in other locations.
- In 62% of the rapes the offender was white; in 34% the offender was black; and in 4% of the rapes the race of the offender was unknown.
- **29%** of domestic rape victims were juveniles.

*Prior to 2013, Rape included only <u>female</u> victims. In 2013 the definition of rape was expanded by the FBI's Uniform Crime Reporting Program to include male victims and other types of sexual assault offenses. Because of this change, the number of reported rapes increased in 2013 compared to 2012.

Domestic Violence - Rape

The Victim was:	Percent
Wife	14%
Common-law wife	1%
Ex-wife	5%
Husband	0%
Common-law husband	0%
Ex-husband	0%
Girlfriend	45%
Ex-girlfriend	35%
Boyfriend	0%
Ex-boyfriend	0%

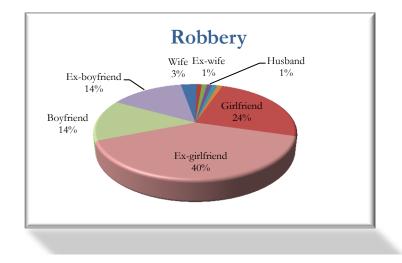


Domestic Violence - Robbery

- There were 72 robberies in 2013 that indicated domestic violence. This represents 2% of the 4,513 robberies reported for Alabama in that year. 38 domestic robberies were cleared for a 53% clearance rate. 61% of the clearances were exceptional.
- A firearm was the weapon used in **11%** of the robberies; hands, fists or feet were used as a weapon in **64%**; a knife was the weapon used in **7%**; and other dangerous weapons were used in **18%**.
- 47% of the victims suffered injuries.
- 63% of the victims were the girlfriend or ex-girlfriend of the offender; 5% of the victims were the wife or ex-wife of the offender; and 28% were the boyfriend or ex-boyfriend of the offender.
- 54% of the offenses occurred at a residence; 15% occurred in a street or alley; 13% occurred in a parking lot; 3% occurred at a gas station; and 15% occurred in other locations.
- In 72% of the robberies, the offender was black and in 81% the offender was a male.

Domestic Violence - Robbery

The Victim was:	Percent
Wife	3%
Common law-wife	1%
Ex-wife	1%
Husband	1%
Common law-husband	1%
Ex-husband	1%
Girlfriend	24%
Ex-girlfriend	40%
Boyfriend	14%
Ex-boyfriend	14%



Domestic Violence – Assault

Aggravated

- Of the **13,389** aggravated assaults reported in 2013, **2,872** were domestic aggravated assaults or **21%** of all aggravated assaults reported in Alabama for that year. **1,812** incidents of domestic aggravated assault were cleared for a **63%** clearance rate. **47%** of the clearances were exceptional.
- A firearm was the weapon used in 16% of the assaults; hands, fists or feet were used as a weapon in 48%; a knife was the weapon used in 19%; and other dangerous weapons were used in 17%.
- **56%** of the victims were injured.
- 21% of the victims were a wife or ex-wife of the offender; 45% of the victims were a girlfriend or ex-girlfriend of the offender; 11% of the victims were a husband or ex-husband of the offender; and 23% were the boyfriend or ex-boyfriend of the offender. 54% of the offenders were black, and 77% were males.

Simple

- There were **32,587** domestic simple assaults reported in 2013, or **39%** of all simple assaults for that year. **18,677** incidents of domestic simple assaults were cleared for a **57%** clearance rate. **59%** of the clearances were exceptional, i.e. lack of prosecution.
- Hands, fists, feet or voice were used as a weapon in **88%** of these assaults; however, **40%** of the victims still reported injuries.
- 26% of the victims were a wife or ex-wife to the offender; 43% were a girlfriend or ex-girlfriend.

Domestic Violence - Aggravated Assault

Relationship of Victim and Offender

The Victim was:	Percent
Wife	17%
Common-law wife	2%
Ex-wife	2%
Husband	8%
Common-law husband	1%
Ex-husband	2%
Girlfriend	30%
Ex-girlfriend	15%
Boyfriend	16%
Ex-boyfriend	7%



Domestic Violence - Simple Assault

The Victim was:	Percent	
Wife	20%	Simple Assault
Common-law wife	2%	Ex-boytriend Common-law
Ex-wife	4%	Boyfriend Wife 2%
Husband	9%	12% 20% Ex-wife
Common-law husband	1%	Ex-girlfriend 15% 9%
Ex-husband	2%	Girlfriend
Girlfriend 28%	28% law Husband	
Ex-girlfriend	15%	14sband
Boyfriend	12%	2%
Ex-boyfriend	7%	