Alabama Law Enforcement Agency 301 South Ripley Street Montgomery, Al 36104

CJIS Administration Division Statistical Analysis Center

Statistical Analysis Center

2015 Domestic Violence in Alabama



Alabama Law Enforcement Agency Statistical Analysis Center 301 South Ripley Street Montgomery, Alabama 36104 334.517.2400



For more information, please contact

Carol Roberts, Public Information Specialist

<u>Carol.Roberts@alea.gov</u>

334.517.2400

Tracy Townsend, Division Manager <u>Tracy.Townsend@alea.gov</u> 334.517.2400

Or, visit our website at www.alea.gov

Domestic Violence

This report was produced by the Statistical Analysis Center of the Alabama Law Enforcement Agency. Data presented in this report were provided by the CJIS Administration Division of ALEA for the calendar year of 2015. For purposes of this report, domestic violence is indicated when the relationship of the victim and offender is husband, wife, common-law spouse, ex-husband, ex-wife, girlfriend, boy-friend, ex-girlfriend, or ex-boyfriend. Statistics contained within this report include adult and juvenile victims.



Alabama Law Enforcement Agency Stan Stabler, Secretary of Law Enforcement

Statistical Analysis Center Tracy Townsend, Manager

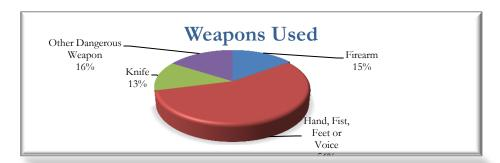
Carol Roberts, Public Information Specialist

The Alabama Law Enforcement Agency (ALEA) was created by Act 2013-67 and represents the consolidation and realignment of 12 state law enforcement agencies/functions into one entity. ALEA is responsible for the functions and missions of the Alabama Department of Homeland Security, Department of Public Safety, Alabama Bureau of Investigation, Fusion Center, Criminal Justice Information Center, Marine Police, Alcoholic Beverage Control Board Enforcement, Department of Revenue Enforcement, Forestry Commission Investigations, Agricultural and Industry Investigations, Public Service Commission Enforcement, and Office of Prosecution Service Computer Forensics Lab.

Domestic Violence – 2015

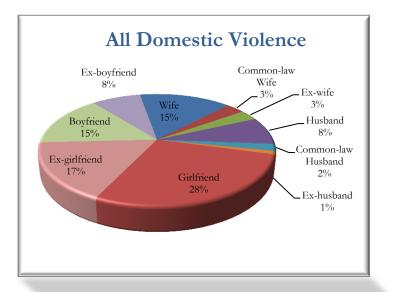
- Of the 22,279 violent offenses* reported in 2015, 18% were domestic violence incidents. Domestic violence was indicated in 3,936 offenses reported: in 32 homicides; 267 rapes; 91 robberies; and in 3,546 aggravated assaults. 2,027 incidents of domestic violence were cleared for a 52% clearance rate. 45% of the clearances were exceptional, i.e. lack of prosecution.
- There were **33,324** domestic simple assaults, which represent **39%** of all simple assaults reported in 2015. **17,453** domestic simple assaults were cleared for a **52%** clearance rate. **57%** of the clearances were exceptional.
- 81% of the victims were females, and 19% were males. 51% of the victims were black, and 49% were white. In 76% the offender was male.
- A firearm was the weapon used in 15% of the offenses; hands, fists or feet were used as a weapon in 56%; a knife was the weapon used in 13%; and other dangerous weapons were used in 16%.
- 82% of the offenses occurred at a residence; 7% occurred in a highway, street or alley; 3% occurred in a parking lot; 1% occurred in a hotel or motel; and 7% occurred in all other locations.
- In 21% of domestic violence offenses the victim was the wife/ex-wife of the offender; in 45% the victim was the girlfriend/ex-girlfriend of the offender.

*Excluding simple assaults



Domestic Violence

The Victim was:	Percent
Wife	15%
Common-law wife	3%
Ex-wife	3%
Husband	8%
Common-law husband	2%
Ex-husband	1%
Girlfriend	28%
Ex-girlfriend	17%
Boyfriend	15%
Ex-boyfriend	8%

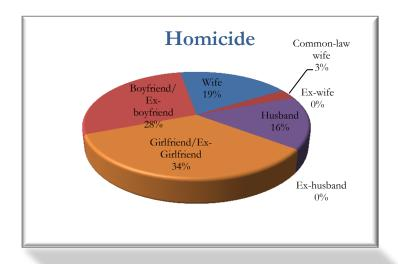


Domestic Violence - Homicide

- There were **32** domestic homicides reported in 2015, representing **9%** of the **353** homicides reported in Alabama for that year. **27** domestic homicides were cleared for an **84%** clearance rate.
- 31% of the victims were males, and 69% were females. 56% of the victims were black and 44% were white.
- A firearm was the weapon used in 50% of the homicides; a knife was the weapon used 28%; hands, fists or feet were used as a weapon in 9%; and other dangerous weapons were used in 13%.
- In 22% of the homicides the victim was the wife or ex-wife of the offender; in 16% the victim was the husband or ex-husband; in 34% the victim was the girlfriend or ex-girlfriend; and in 28% of the homicides the victim was the boyfriend or ex-boyfriend of the offender.
- 78% of the homicides occurred at a residence; 9% occurred in a highway, street or alley; and 13% occurred in other locations.
- In 41% of the homicides the offender was white; and in 67% the offender was a male.

Domestic Violence - Homicide

The Victim was:	Percent
Wife	19%
Common-law wife	3%
Ex-wife	0%
Husband	16%
Common-law husband	0%
Ex-husband	0%
Girlfriend/Ex-girlfriend	34%
Boyfriend/Ex-boyfriend	28%



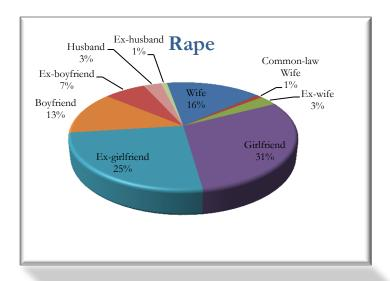
Domestic Violence - Rape*

- There were 267 domestic violence rapes in 2015, representing 13% of the 1,988 rapes reported in Alabama for that year. 139 domestic rapes were cleared for a 52% clearance rate. 63% of the clearances were exceptional.
- 98% of the victims were females and 2% were males. 67% of the victims were white and 33% were black.
- A firearm was the weapon used in 2% of the rapes; hands, fists, or feet were used as a weapon in 85%; a knife was the weapon used in 1%; and other dangerous weapons were used in 12%.
- 40% of the victims suffered additional injuries.
- 55% of the victims were the girlfriend or ex-girlfriend of the offender, and 20% of the victims were the wife or ex-wife of the offender.
- 83% of the offenses occurred at a residence; 4% occurred in a street or alley; 4% occurred in a hotel or motel, and 9% occurred in other locations.
- In 55% of the rapes the offender was white; in 40% the offender was black; and in 5% of the rapes the race of the offender was unknown.
- 30% of domestic rape victims were juveniles.

*Prior to 2013, Rape included only <u>female</u> victims. In 2013 the definition of rape was expanded by the FBI's Uniform Crime Reporting Program to include male victims and other types of sexual assault offenses. Because of this change, the number of reported rapes increased in 2015 compared to 2012.

Domestic Violence - Rape

The Victim was:	Percent
Wife	16%
Common-law wife	1%
Ex-wife	3%
Husband	3%
Common-law husband	1%
Ex-husband	1%
Girlfriend	31%
Ex-girlfriend	25%
Boyfriend	13%
Ex-boyfriend	7%

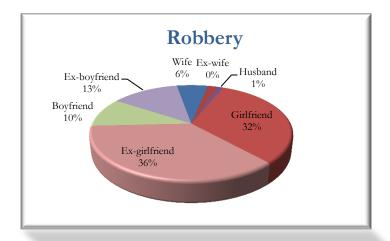


Domestic Violence - Robbery

- There were 91 robberies in 2015 that indicated domestic violence. This represents 2% of the 4,506 robberies reported for Alabama in that year. 46 domestic robberies were cleared for a 50% clearance rate. 67% of the clearances were exceptional.
- A firearm was the weapon used in 26% of the robberies; hands, fists or feet were used as a weapon in 64%; a knife was the weapon used in 9%; and other dangerous weapons were used in 1%.
- 44% of the victims suffered injuries.
- 68% of the victims were the girlfriend or ex-girlfriend of the offender; 8% of the victims were the wife or ex-wife of the offender; and 23% were the boyfriend or ex-boyfriend of the offender.
- 59% of the offenses occurred at a residence; 18% occurred in a street or alley; 9% occurred in a parking lot; and 14% occurred in other locations.
- In 66% of the robberies, the offender was black and in 78% the offender was a male.

Domestic Violence - Robbery

The Victim was:	Percent
Wife	6%
Common law-wife	2%
Ex-wife	0%
Husband	1%
Common law-husband	0%
Ex-husband	0%
Girlfriend	32%
Ex-girlfriend	36%
Boyfriend	10%
Ex-boyfriend	13%



Domestic Violence – Assault

Aggravated

- Of the **15,432** aggravated assaults reported in 2015, **3,546** were domestic aggravated assaults or **23%** of all aggravated assaults reported in Alabama for that year. **1,815** incidents of domestic aggravated assault were cleared for a **51%** clearance rate. **44%** of the clearances were exceptional.
- A firearm was the weapon used in 15% of the assaults; hands, fists or feet were used as a weapon in 54%; a knife was the weapon used in 14%; and other dangerous weapons were used in 17%.
- 61% of the victims were injured.
- 21% of the victims were a wife or ex-wife of the offender; 42% of the victims were a girlfriend or ex-girlfriend of the offender; 13% of the victims were a husband or ex-husband of the offender; and 24% were the boyfriend or ex-boyfriend of the offender. 53% of the offenders were black, and 74% were males.

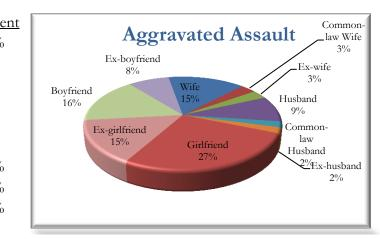
Simple

- There were **33,324** domestic simple assaults reported in 2015, or **39%** of all simple assaults for that year. **17,453** incidents of domestic simple assaults were cleared for a **52%** clearance rate. **57%** of the clearances were exceptional, i.e. lack of prosecution.
- Hands, fists, feet or voice were used as a weapon in 88% of these assaults; however, 40% of the victims still reported injuries.
- 23% of the victims were a wife or ex-wife to the offender; 43% were a girlfriend or ex-girlfriend.

Domestic Violence - Aggravated Assault

Relationship of Victim and Offender

The Victim was:	Perce
Wife	15%
Common-law wife	3%
Ex-wife	3%
Husband	9%
Common-law husband	2%
Ex-husband	2%
Girlfriend	27%
Ex-girlfriend	15%
Boyfriend	16%
Ex-boyfriend	8%



Domestic Violence - Simple Assault

The Victim was:	Percer
Wife	18%
Common-law wife	2%
Ex-wife	3%
Husband	9%
Common-law husband	1%
Ex-husband	2%
Girlfriend	28%
Ex-girlfriend	15%
Boyfriend	14%
Ex-boyfriend	8%

