
Alabama Criminal Justice Information Center



Family Violence in Alabama 2006-2010

Family Violence in Alabama

.....

Family Violence in Alabama 2006 – 2010 represents a summary of the nature and extent of the family violence crimes reported by local criminal justice agencies to the Alabama Criminal Justice Information Center's (ACJIC) Uniform Crime Reporting (UCR) program. State law mandates that all crimes are reported from state, county and local law enforcement agencies, and the statistics presented in this report are compiled from these reports.

Since the UCR program is designed to provide a snapshot of criminal activity in a specific geographical area rather than as a measure of a law enforcement agency's response to crime, it should not be used to evaluate or compare one agency with another. UCR is only one aspect of the activities and responsibilities of the law enforcement community, and the statistics presented herein are not intended to serve as the sole indicator of either the workload or effectiveness of the reporting agencies.

Family Violence in Alabama is a publication of the ACJIC Statistical Analysis Center (SAC). Requests for additional information may be directed to this office at the following address:

.....

Statistical Analysis Center Alabama Criminal Justice Information Center P.O. Box 300660 Montgomery, Alabama 36130-0660 Phone - 334.517.2400 or 866.406.8022 Fax - 334.517.2740

.....

This report may also be downloaded in its entirety at our web page on the Internet at http://acjic.alabama.gov.

The opinions, findings, and conclusions or recommendations expressed in this publication/program/exhibition are those of the author(s) and do not necessarily reflect the views of the Department of Justice. This project was supported by Award No. 2010-BJ-CX-K036 awarded by the Bureau of Justice Statistics, Office of Justice Programs.

Alabama Criminal Justice Information Center

Crime Statistics and Information (CSI) Division

Becki Goggins, Director

Lynn Childs, Public Information Manager

Statistical Analysis · Carol Cobert Roberts, Public Information Specialist

Programming Support

Brian Grimmer

Published by

The Alabama Criminal Justice Information Center

Maury Mitchell, Director

Written by

Alabama Statistical Analysis Center

Carol Cobert Roberts, Public Information Specialist Alabama Uniform Crime Reporting Program

Design by

Becki R. Goggins, *Manager*Alabama Uniform Crime Reporting Program

Lindsay Lunsford, IT Systems Tech Alabama Uniform Crime Reporting Program

Alabama Criminal Justice Information Center

A Message from the Director



Family Violence in Alabama 2006 – 2010 is published by the Alabama Criminal Justice Information Center's (ACJIC) Statistical Analysis Center (SAC). This report concentrates on violent offenses, including homicide, rape, robbery, aggravated and simple assault, reported to the state Uniform Crime Reporting (UCR) program by the state's law enforcement agencies for calendar years of 2006 – 2010, where the victim and offender were related by either blood or marriage. We hope this report will provide a useful snapshot of family violence crimes occurring in our state during 2006 – 2010.

We hope our efforts to continue to provide quality services to the criminal justice community are helpful to you. ACJIC looks forward to our continued publication of crime statistics and to future enhancements designed to improve public safety through the provision of accurate and timely criminal justice information.

Sincerely,

Maury Mitchell

Director

Alabama Criminal Justice Information Center

Preface

The Family Violence in Alabama 2006 – 2010 report is intended to inform law enforcement officials and private citizens of criminal and law enforcement activity in Alabama. Since the UCR offense and arrest data are the basis of this report, it must be noted that other factors affecting crime are not measured by UCR, such as age, sex, and race of the population, economic conditions of the area, transient population, culture, education, climate, attitudes of the victims toward crime and police, and crime reporting practices of the citizens. Therefore, it is difficult to draw conclusions or make valid comparisons between various jurisdictions by using only the crime and arrest data in this book. The data in this book are used for analyzing crime problems inherent in the criminal justice system and as a foundation for planning and budgeting. Geographic areas covered in this report include the State of Alabama, county and city strata.

For the purpose of this report, family violence is indicated when the victim and offender are related by either blood or marriage, including husband, wife, ex-husband, ex-wife, common-law husband, common-law wife, father, mother, sister, brother, son, daughter, step-father, step-mother, step-son, step-daughter, in-law, or other family.

We would like to extend our appreciation to law enforcement agencies – sheriff's departments, municipal police departments, and campus police – for their cooperation in the UCR program.

Family Violence Total

Total Family Violent Crime is comprised of the violent Part I Offenses: Homicide, Rape, Robbery, and Aggravated Assault. Simple assault is not included in the violent crime total, but is included in this report in its own category.

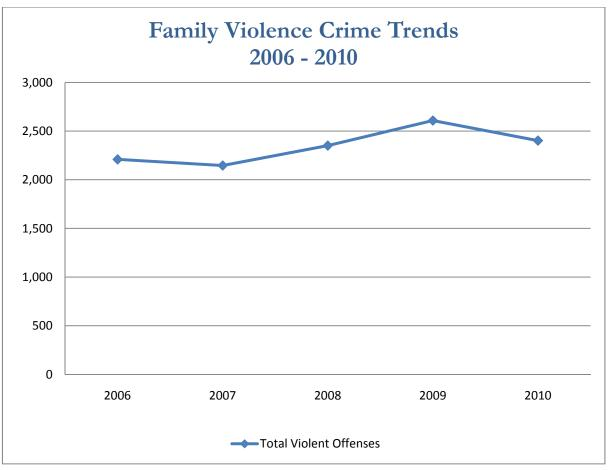
- There were **11,716** crimes of family violence reported between 2006 and 2010 (excluding simple assaults), representing **12%** of the **97,652** total violent offenses reported for those years. Family violence was indicated in **220** homicides, **1,041** rapes, **341** robberies and **10,114** aggravated assaults for the five year time period.
- There were **118,531** family violence simple assaults reported during the five year period. Simple assault is not included in the violent crime totals.
- Based on the family violence offenses reported in 2010, the crime rate for family violence for the state was **50.3** per 100,000 inhabitants. On average, there were **6.4** family violence offenses reported per day. **48%** of family violence incidents were cleared, and **34%** of the clearances were exceptional (lack of prosecution, etc.).
- There were **2,096 juvenile victims** of family violence from 2006-2010, representing **18%** of all family violence victims. **8%** of family violence offenders were juveniles. There were **585** victims of family violence **over the age of 59** during the five year period, representing **5%** of all family violence victims. **4%** of family violence offenders were over the age of 59.
- 59% of family violence victims were female, and 41% were male. 55% of family violence victims were white, 44% were black, and 1% of victims were of another race or their race was unknown. 70% of family violence offenders were male, 21% were female and 9% were unknown. 46% of family violence offenders were white, 40% were black, and 14% were other or unknown.
- Handguns were used in 18% of the family violence, knives in 15%, hands, fists or feet in 46%, and other dangerous weapons in 21%. 42% of family violence victims reported injuries.
- 24% of the family violence victims were the wife, common-law wife, or ex-wife of the offender. 9% of the victims were the husband, common-law husband, or ex-husband of the offender. 9% of the victims were the father or mother of the offender, 11% were the son or daughter, 12% were the brother or sister, 7% were a step relative, 6% were an in-law, and 22% of the family violence victims were other family.
- 85% of family violence crimes occurred at a residence while 6% occurred on a highway, street or in an alley, 2% occurred in a parking lot, 1% occurred at other commercial locations, and 6% occurred in all other locations.

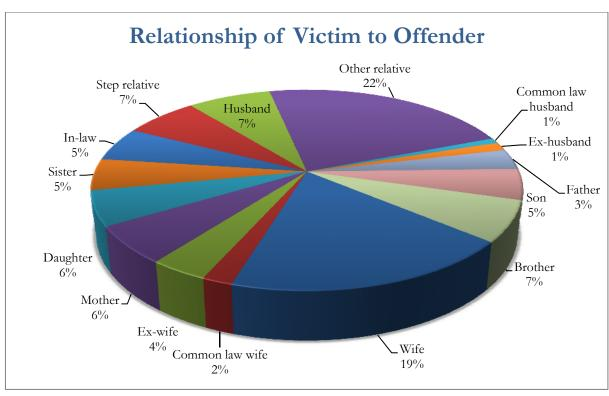
Family Violence Total 2006-2010 Relationship of Victim to Offender

Relationship	Number	% of Total
Husband	872	7%
Wife	2,182	19%
Common-law husband	99	1%
Common-law wife	226	2%
Ex-husband	159	1%
Ex-wife	437	4%
Father	383	3%
Mother	702	6%
Son	583	5%
Daughter	657	6%
Brother	770	7%
Sister	596	5%
In-law	645	6%
Step relative	776	7%
Other relative	2,629	22%
Total	11,716	100%

Total Family Violence Trends - 2006-2010

Year	Total Crimes	Clearance	Clearance Rate
2006	2,209	1,127	51%
2007	2,146	1,075	50%
2008	2,351	1,164	50%
2009	2,608	1,243	48%
2010	2,402	1,050	44%
Total	11,716	5,659	48%





Alabama Family Violence Crime Trends 2006 – 2010

Offenses	Year	Number of Offenses	Percent Change	Rate/100,000 Population	Percent Change
Total *	2006	2,209	0%	48.0	0%
	2007	2,146	-3%	46.4	-3%
	2008	2,351	10%	50.4	9%
_	2009	2,608	11%	55.4	10%
	2010	2,402	-8%	50.3	-9%
Homicide	2006	38	0%	.8	0%
	2007	42	10%	.9	12%
	2008	51	21%	1.1	21%
	2009	47	-8%	1.0	-9%
	2010	42	-11%	.9	-12%
Rape**	2006	197	0%	8.2	0%
	2007	195	-1%	8.1	-1%
	2008	236	21%	9.7	20%
	2009	226	-4%	9.2	-5%
	2010	187	-17%	7.5	-18%
Robbery	2006	73	0%	1.6	0%
	2007	70	-4%	1.5	-5%
	2008	77	10%	1.7	10%
	2009	79	3%	1.7	0%
	2010	42	-47%	.9	-48%
Aggravated	2006	1,901	0%	41.3	0%
Assault	2007	1,839	-3%	39.7	-4%
	2008	1,987	8%	42.6	7%
	2009	2,256	14%	47.9	13%
	2010	2,131	-6%	44.6	-7%
Simple	2006	21,267	0%	462.4	0%
Assault	2007	23,949	13%	517.5	12%
	2008	24,840	4%	532.8	3%
	2009	24,931	0%	529.5	-1%
	2010	23,544	-6%	492.6	-7%

^{*} Totals do not include simple assaults.

^{**} Rape rates are based on female population.

Family Violence - Homicide

Murder and non-negligent manslaughter is the willful (non-negligent) killing of one human being by another. Not included in the count for this offense classification are deaths caused by negligence, suicide, accident, justifiable homicides which are the killings of felons by law enforcement officers in the line of duty or by private citizens; and attempts to murder or assaults to murder, which are scored as aggravated assaults.

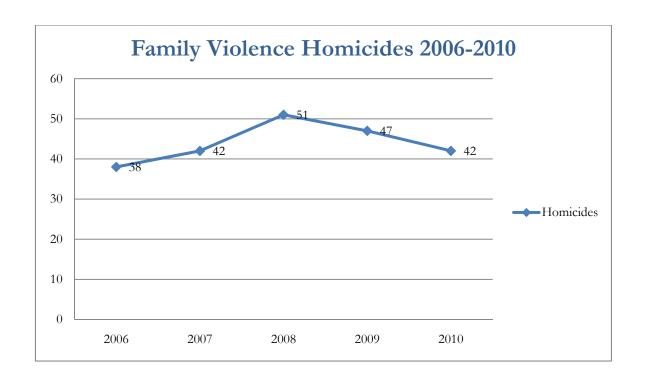
- There were **220** family violence related homicides in Alabama from 2006 to 2010 representing **13%** of the **1,659** total homicides reported during that time frame.
- The family violence homicide rate was .9 per 100,000 inhabitants, based on the latest reporting year of 2010. 175 family violence homicides were cleared for an 80% clearance rate.
- There were 21 juvenile victims of family violence homicide from 2006-2010, representing 10% of all family violence homicides. 3% of family violence homicide offenders were juveniles.
- There were 25 victims of family violence homicide over the age of 59 from 2006-2010, representing 11% of all family violence homicides. 8% of family violence homicide offenders were over the age of 59.
- 48% of the homicide victims were female, and 52% were male. 59% of the homicide victims were white, 38% were black, and 3% of victims were of another race. 75% of homicide offenders were male, 16% were female and 9% were unknown. 48% of family violence offenders were white, 37% were black, and 15% were other or unknown.
- Handguns were used in 70% of the family violence homicides, knives in 13%, hands, fists or feet in 7%, and other dangerous weapons in 10%.
- 31% of the homicide victims were the wife, common-law wife, or ex-wife of the offender. 11% of the homicide victims were the husband, common-law husband, or ex-husband of the offender. 11% of the homicide victims were the father or mother of the offender, 12% were the son or daughter, 9% were the brother or sister, 4% were a step relative, 5% were an in-law, and 17% of the homicide victims were other family.
- **83**% of family violence homicides occurred at a residence while **5**% occurred on a highway, street or in an alley, **1**% occurred in a parking lot, and **11**% occurred in all other locations.

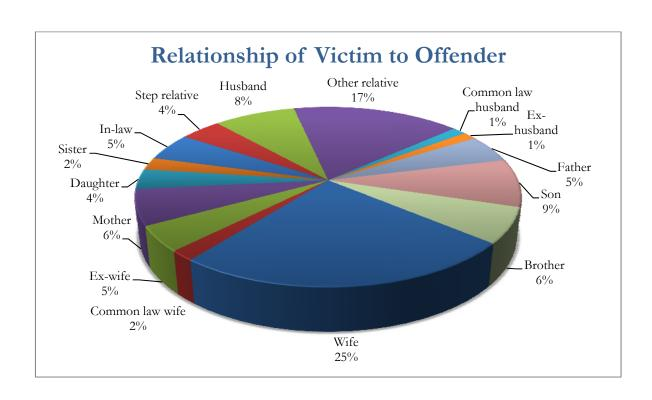
Family Violence Homicide 2006-2010 Relationship of Victim to Offender

Relationship	Number	% of Total
Husband	18	8%
Wife	54	25%
Common-law husband	3	1%
Common-law wife	4	2%
Ex-husband	3	1%
Ex-wife	10	5%
Father	11	5%
Mother	14	6%
Son	19	9%
Daughter	8	4%
Brother	14	6%
Sister	5	2%
In-law	11	5%
Step relative	9	4%
Other relative	37	17%
Total	220	100%

Family Violence Homicide Trends 2006-2010

Year	Homicides	Clearance	Clearance Rate
2006	38	28	74%
2007	42	35	83%
2008	51	42	82%
2009	47	38	81%
2010	42	32	76%
Total	220	175	80%





Family Violence - Rape

Rape is the carnal knowledge of a <u>female</u> through force or the threat of force, including attempts.

- There were **1,041** family violence related rapes in Alabama from 2006 to 2010 representing **15%** of the **7,080** total rapes reported during that time frame.
- The family violence rape rate was **7.5** per 100,000 female inhabitants, based on the latest reporting year of 2010. **428** family violence rapes were cleared for a **41%** clearance rate. **39%** of the clearances were exceptional (lack of prosecution, etc).
- There were **569 juvenile victims** of family violence rape from 2006-2010, representing **55%** of all family violence rapes. **33%** of family violence rape victims were in the 12-16 age groups, and the single largest number of victims was in the 14-year-old age group, which comprised **8%** of all family violence rapes. Only **9%** of family violence rape offenders were juveniles.
- There were 7 victims of family violence rape over the age of 59 from 2006-2010, representing 1% of all family violence rape. 4% of family violence rape offenders were over the age 59.
- 59% of the family violence rape victims were white females, 40% were black females, and 1% were of another race. 46% of the offenders were white males, 37% of the offenders were black males, and 17% were of another race or unknown.
- Handguns were used in 4% of the family violence rapes, knives in 2%, hands, fists or feet in 84%, and other dangerous weapons in 10%. 31% of the victims reported additional injuries.
- 22% of the rape victims were the wife, common-law wife, or ex-wife of the offender. 15% of the rape victims were the daughter of the offender and 17% were the step-daughter. 6% of the rape victims were the sister of the offender, 3% were an in-law, and 37% of the rape victims were other family.
- 89% of family violence rapes occurred at a residence while 1% occurred on a highway, street or in an alley, 1% occurred in a parking lot, and 9% occurred in all other locations.

Family Violence Rape 2006-2010 Relationship of Victim to Offender

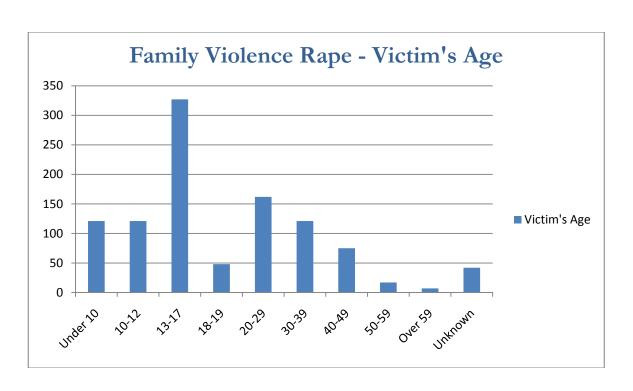
Relationship	Number	% of Total
Wife	158	15%
Common-law wife	7	1%
Ex-wife	60	6%
Mother	3	0%
Daughter	153	15%
Sister	61	6%
In-law	34	3%
Step-daughter	181	17%
Other relative	384	37%
Total	1,041	100%

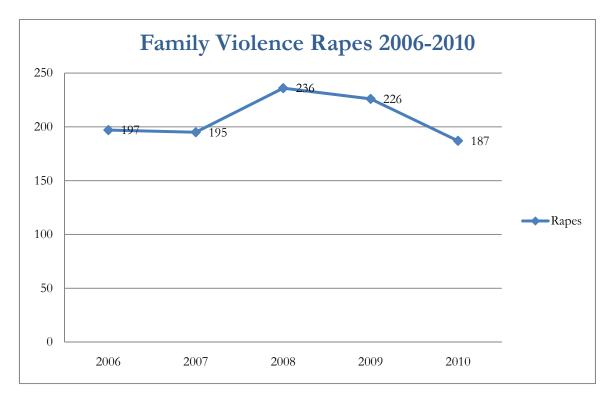
Family Violence Rape Trends 2006-2010

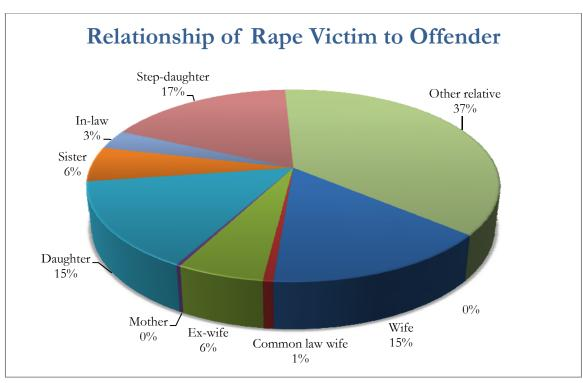
Year	Rapes	Clearance	Clearance Rate
2006	197	90	46%
2007	195	82	42%
2008	236	103	44%
2009	226	89	39%
2010	187	64	34%
Total	1,041	428	41%

Family Violence Rape 2006-2010 Age of Victim

Victim's Age	Number	% of Total
Under 10	121	12%
10	33	3%
11	35	3%
12	53	5%
13	58	6%
14	85	8%
15	79	8%
16	67	6%
17	38	4%
18	32	3%
19	16	2%
20 - 29	162	16%
30 - 39	121	12%
40 - 49	75	7%
50 - 59	17	2%
Over 59	7	1%
Unknown	42	4%
Total	1,041	100%







Family Violence - Robbery

Robbery is the stealing or taking anything of value from the care, custody, or control of a person, in his presence, by force or by threat of force, includes attempts.

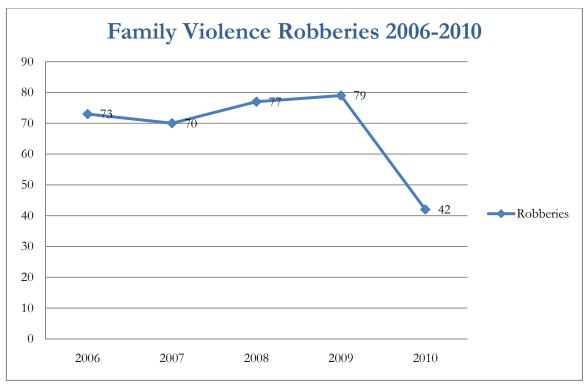
- There were **341** family violence related robberies in Alabama from 2006 to 2010 representing **1%** of the **31,252** total robberies reported during that time frame.
- The family violence robbery rate was .9 per 100,000 inhabitants, based on the latest reporting year of 2010. 138 family violence robberies were cleared for a 40% clearance rate. 46% of the clearances were exceptional (lack of prosecution, etc).
- There were 11 juvenile victims of family violence robbery from 2006-2010, representing 3% of all family violence robberies. 4% of family violence robbery offenders were juveniles.
- There were **50** victims of family violence robbery **over the age of 59** from 2006-2010, representing **15%** of all family violence robberies. **0%** of family violence robbery offenders were over the age of 59.
- 38% of the robbery victims were female, and 62% were male. 49% of the robbery victims were white, 45% were black, and 6% of victims were of another race. 61% of robbery offenders were male, 11% were female and 28% were unknown. 26% of family violence robbery offenders were white, 43% were black, and 31% were other or unknown.
- Handguns were used in 33% of the family violence robberies, knives in 7%, hands, fists or feet in 49%, and other dangerous weapons in 11%. 23% of the family violence robbery victims reported injuries.
- 21% of the robbery victims were the wife, common-law wife, or ex-wife of the offender. 5% of the robbery victims were the husband, common-law husband, or ex-husband of the offender. 16% of the robbery victims were the father or mother of the offender, 2% were the son or daughter, 11% were the brother or sister, 4% were a step relative, 4% were an in-law, and 36% of the robbery victims were other family.
- 51% of family violence robberies occurred at a residence while 20% occurred on a highway, street or in an alley, 6% occurred in a parking lot, and 23% occurred in all other locations.

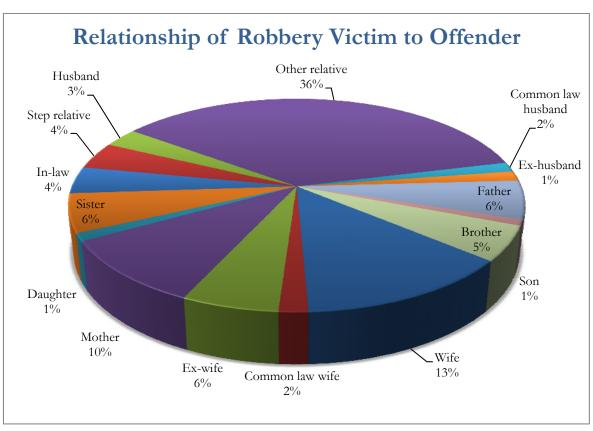
Family Violence Robbery 2006-2010 Relationship of Victim to Offender

Relationship	Number	% of Total
Husband	10	3%
Wife	45	13%
Common-law husband	5	1%
Common-law wife	6	2%
Ex-husband	5	1%
Ex-wife	20	6%
Father	20	6%
Mother	34	10%
Son	3	1%
Daughter	4	1%
Brother	18	5%
Sister	20	6%
In-law	14	4%
Step relative	14	4%
Other relative	123	36%
Total	341	100%

Family Violence Robbery Trends 2006-2010

Year	Robberies	Clearance	Clearance Rate
2006	73	25	34%
2007	70	34	49%
2008	77	30	39%
2009	79	32	41%
2010	42	17	40%
Total	341	138	40%





Family Violence – Aggravated Assault

Aggravated assault is the unlawful attack by one person upon another for the purpose of inflicting severe bodily injury, includes attempts.

- There were **10,114** family violence related aggravated assaults in Alabama from 2006 to 2010 representing **18%** of the **57,661** total aggravated assaults reported during that time frame.
- The family violence aggravated assault rate was **44.6** per 100,000 inhabitants, based on the latest reporting year of 2010. **4,918** family violence aggravated assaults were cleared for a **49%** clearance rate. **34%** of the clearances were exceptional (lack of prosecution, etc).
- There were 1,495 juvenile victims of family violence aggravated assault from 2006-2010, representing 15% of all family violence aggravated assaults. 8% of family violence aggravated assault offenders were juveniles.
- There were **503** victims of family violence aggravated assault **over the age of 59** from 2006-2010, representing **5%** of all family violence aggravated assaults. **4%** of family violence aggravated assault offenders were over the age of 59.
- 55% of the assault victims were female, and 45% were male. 54% of the assault victims were white, 44% were black, and 2% of victims were of another race.
- 68% of assault offenders were male, 24% were female and 8% were unknown. 47% of family violence aggravated assault offenders were white, 40% were black, and 13% were other or unknown.
- Handguns were used in 17% of the family violence aggravated assaults, knives in 17%, hands, fists or feet in 43%, and other dangerous weapons in 23%. 43% of victims reported injuries.
- 24% of the aggravated assault victims were the wife, common-law wife, or exwife of the offender. 10% of the aggravated assault victims were the husband, common-law husband, or ex-husband of the offender. 9% of the aggravated assault victims were the father or mother of the offender, 11% were the son or daughter, 12% were the brother or sister, 6% were a step relative, 6% were an in-law, and 21% of the aggravated assault victims were other family.
- 86% of family violence aggravated assaults occurred at a residence while 6% occurred on a highway, street or in an alley, 2% occurred in a parking lot, and 6% occurred in all other locations.

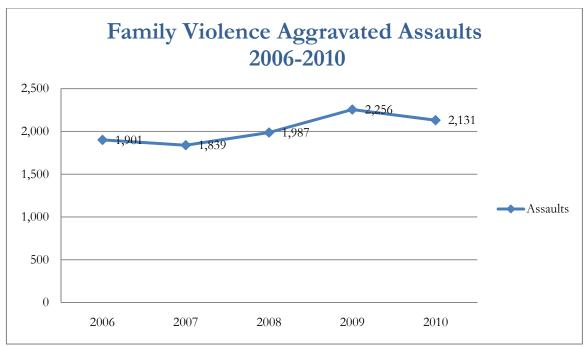
- There were **64** reported incidents of family violence aggravated stalking, which are included in the aggravated assault category. Aggravated stalking is defined as stalking offenses that occur after a protection order is obtained by the victim.
- 78% of the victims of aggravated stalking were the wife, common-law wife, or exwife of the offender. 8% of the victims were the husband, common-law husband or ex-husband of the offender, 8% were the son or daughter, and 5% were the sister of the offender.

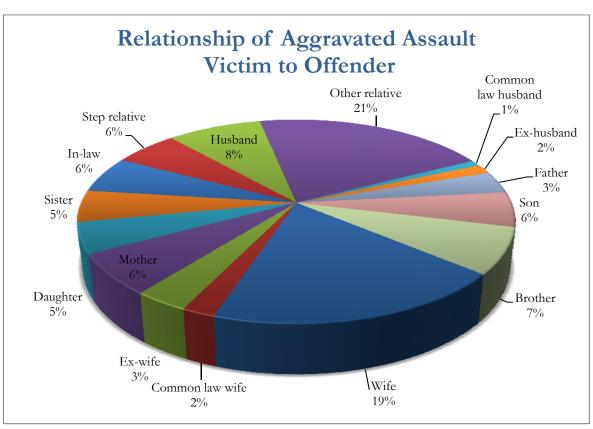
Family Violence Aggravated Assault 2006-2010 Relationship of Victim to Offender

Relationship	Number	% of Total
Husband	844	8%
Wife	1,925	19%
Common-law husband	91	1%
Common-law wife	209	$2^{0}/_{0}$
Ex-husband	151	1%
Ex-wife	347	3%
Father	352	3%
Mother	651	6%
Son	561	6%
Daughter	492	5%
Brother	738	7%
Sister	510	5%
In-law	586	6%
Step relative	572	6%
Other relative	2,085	21%
Total	10,114	100%

Family Violence Aggravated Assault Trends 2006-2010

Year	Assaults	Clearance	Clearance Rate
2006	1,901	984	52%
2007	1,839	924	50%
2008	1,987	989	50%
2009	2,256	1,084	48%
2010	2,131	937	40%
Total	10,114	4,918	49%





Family Violence – Simple Assault

Simple assault is an assault in which the victim did not sustain serious or aggravated injuries, and in which hands, fist or feet are usually the only weapons involved.

- There were 118,531 family violence simple assaults reported between 2006 and 2010, representing 30% of the simple assaults reported during that time frame. On average there were 65 family violence simple assaults reported per day.
- The family violence simple assault rate for the state was **492.6** per 100,000 inhabitants, based on the latest reporting year of 2010. **53%** of family violence simple assaults were cleared. **40%** of the clearances were exceptional.
- There were **9,220 juvenile victims** of family violence simple assault from 2006-2010, representing **8%** of all family violence simple assaults. **9%** of family violence simple assault offenders were juveniles.
- There were **6,390** victims of family violence simple assault **over the age of 59** from 2006-2010, representing **5%** of all family violence simple assaults. **3%** of family violence simple assault offenders were over the age of 59.
- 72% of the victims of family violence simple assault were female, and 28% were male. 61% of the victims were white, 38% black, and 1% were of another race.
- 69% of simple assault offenders were male, 25% were female and 6% were unknown. 53% of family violence simple assault offenders were white, 37% were black, and 10% were other or unknown.
- Handguns were used in 2% of the family violence simple assaults, knives in 2%, hands, fists or feet in 88%, and other dangerous weapons in 8%. 69% of family violence simple assault victims reported no injuries, while 31% reported injuries.
- 38% of the simple assault victims were the wife, common-law wife, or ex-wife of the offender. 11% of the simple assault victims were the husband, common-law husband, or ex-husband of the offender. 14% of the simple assault victims were the father or mother of the offender, 7% were the son or daughter, 10% were the brother or sister, 4% were a step relative, 4% were an in-law, and 11% of the simple assault victims were other family.
- 86% of family violence simple assaults occurred at a residence while 4% occurred on a highway, street or in an alley, 2% occurred in a parking lot, and 8% occurred in all other locations.

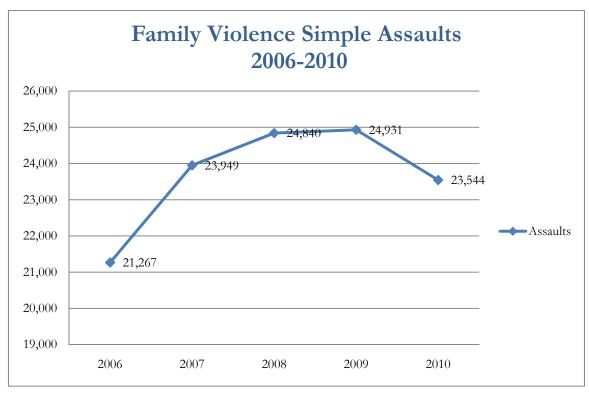
- There were 156 reported incidents of family violence simple stalking, which are included in the simple assault category. Simple stalking is defined as stalking offenses that occur before a protection order is obtained.
- 74% of the victims of simple stalking were the wife, common-law wife, or ex-wife of the offender. 14% of the victims were the husband, common-law husband or exhusband of the offender, 2% were the son or daughter, 2% were an in-law, and 8% were other family.

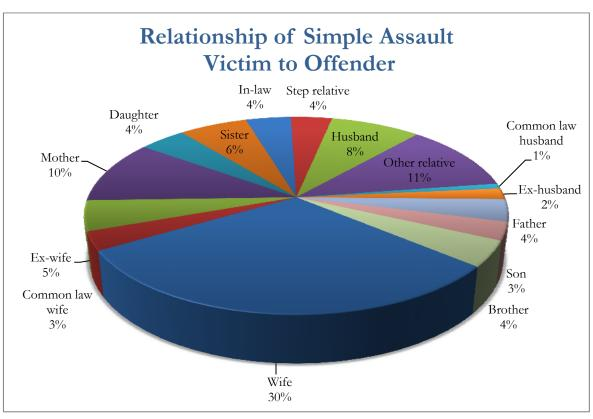
Family Violence Simple Assault 2006-2010 Relationship of Victim to Offender

Relationship	Number	% of Total
Husband	9,751	8%
Wife	36,030	30%
Common-law husband	1,003	1%
Common-law wife	3,585	3%
Ex-husband	2,149	2%
Ex-wife	5,890	5%
Father	4,320	4%
Mother	12,340	10%
Son	3,506	3%
Daughter	5,023	4%
Brother	4,973	4%
Sister	7,397	6%
In-law	4,880	4%
Step relative	4,460	4%
Other relative	13,224	11%
Total	118,531	100%

Family Violence Simple Assault Trends 2006-2010

Year	Total Crimes	Clearance	Clearance Rate
2006	21,267	11,924	56%
2007	23,949	13,064	55%
2008	24,840	13,384	54%
2009	24,931	13,083	52%
2010	23,544	11,036	47%
Total	118,531	62,491	53%





Family Violence 2006-2010 - Conclusion

Family Violence Total 2006-2010

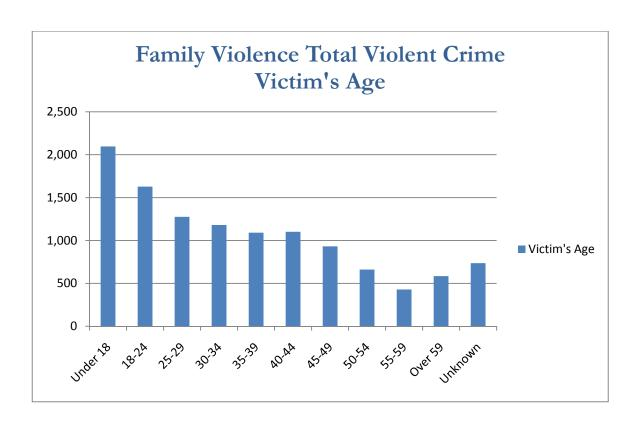
- Family violence was indicated in 12% of all violent offenses and 30% of all simple assaults reported in Alabama from 2006 to 2010.
- 59% of the victims of family violence were **female**: 41% of the victims were the wife, common-law wife, ex-wife, mother, daughter, or sister of the offender. Other family members (aunts, uncles, nieces, nephews, cousins, grandchildren, etc) made up 22% of the victims of family violence.
- 72% of the victims of family violence simple assaults were **female**: 59% of the victims were the wife, common-law wife, ex-wife, mother, daughter, or sister of the offender. Other family members (aunts, uncles, nieces, nephews, cousins, grandchildren, etc) made up 11% of the victims of family violence simple assault.
- **Juveniles** made up **18**% of the family violence victims and **8**% of family violence simple assault victims. Juvenile represented the largest number of family violence rape victims with **55**%, and **one third** of all family violence rape victims were between the ages of 12 and 16 years old.
- Persons over the age of 59 made up 5% of the family violence victims and 5% of family violence simple assault victims. Robbery was the family violence crime where persons over the age of 59 were most likely to be victims, with 15% of all robbery victims in that age group.
- 46% of family violence victims were related to the offender by marriage and 54% were related by blood. 57% of family violence simple assault victims were related to the offender by marriage and 43% were related by blood.
- 70% of family violence offenders and 69% of simple assault family violence offenders were male. 8% of family violence offenders and 9% of family violence simple assault offenders were juveniles.
- Hands, fists or feet were the weapon used in 46% of the family violence offenses, and in 88% of family violence simple assaults. 42% of family violence victims reported injuries, while 31% of victims of family violence simple assault reported injuries.
- The majority of family violence offenses occurred at a residence: **85%** of all family violence offenses and **86%** of all family violence simple assaults.
- Stalking incidents represented 1% of family violence aggravated assaults and less than 1% of family violence simple assaults.

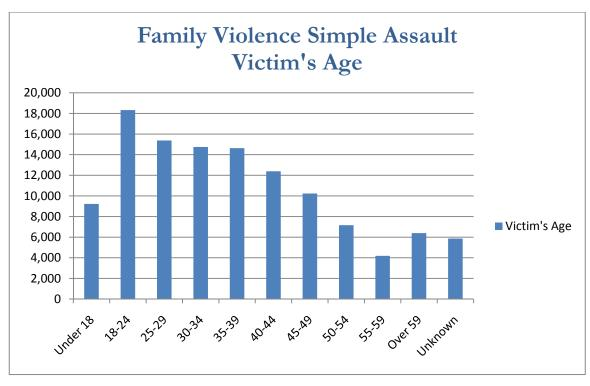
Age of Victim

Victim's Age	Number	% of Total
Under 10	775	7%
10 - 12	315	3%
13 - 17	1,006	8%
18 - 19	430	4%
20 - 24	1,198	10%
25 - 29	1,276	11%
30 - 34	1,181	10%
35 - 39	1,091	9%
40 – 44	1,101	9%
45 – 49	932	8%
50 - 54	661	6%
55 – 59	429	4%
Over 59	585	5%
Unknown	736	6%
Total	11,716	100%

Family Violence Simple Assault 2006-2010 Age of Victim

Victim's Age	Number	% of Total
Under 10	1,863	2%
10 - 12	1,138	1%
13 - 17	6,219	5%
18 - 19	4,561	4%
20 - 24	13,763	12%
25 - 29	15,376	13%
30 - 34	14,744	12%
35 - 39	14,635	12%
40 – 44	12,392	10%
45 – 49	10,234	9%
50 - 54	7,160	6%
55 – 59	4,189	4%
Over 59	6,390	5%
Unknown	5,867	5%
Total	118,531	100%

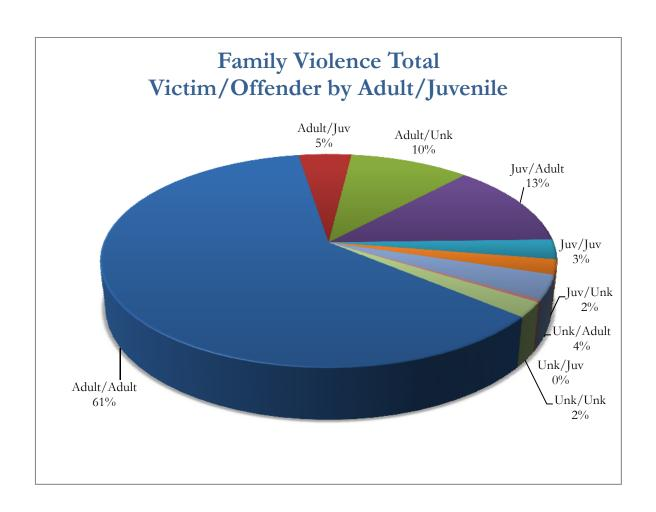




Victim/Offender by Adult/Juvenile

	CC 1	
()	ffende	۳
\mathbf{v}	IICIIGC	L

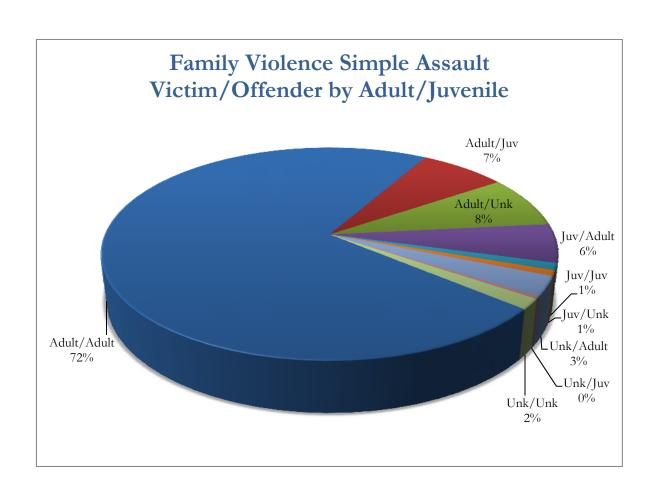
Victim	Adult Offender	% of Total	Juvenile Offender	% of Total	Unknown Offender	% of Total	Total by Victim	% By Victim
Adult Victim	7,191	61%	518	4%	1,175	10%	8,884	76%
Juvenile Victim	1,479	13%	351	3%	266	2%	2,096	18%
Unknown Victim	427	4%	44	0%	265	2%	736	6%
Total by Offender	9,097	78%	913	8%	1,706	15%	11,716	100%



Simple Assault Family Violence 2006 – 2010 Victim/Offender by Adult/Juvenile

Offender

	Adult	% of	Juvenile	% of	Unknown	% of	Total by	% By
Victim	Offender	Total	Offender	Total	Offender	Total	Victim	Victim
Adult Victim	85,504	72%	8,607	7%	9,333	8%	103,444	87%
Juvenile Victim	6,969	6%	1,268	1%	983	1%	9,220	8%
Unknown Victim	3,625	3%	343	0%	1,899	2%	5,867	5%
Total by Offender	96,098	81%	10,218	9%	12,215	10%	118,531	100%



Total Family Violence Trends - 2006-2010

